Leveraging Sweepstakes for Amazon Store Reviews

Q sweeppeasweeps.com/official-rules-center/leveraging-sweepstakes-amazon-store-reviews/

October 9, 2023

smeebbed



Read More At SweeppeaSweeps.com Are you looking to turbocharge your Amazon product reviews and drive more sales? Look no further than the power of sweepstakes! In this article, we will uncover how running a sweepstakes can be a game-changer for your Amazon business, helping you boost your reviews and increase your visibility in the marketplace.

Sweepstakes are a fantastic way to incentivize your customers to leave reviews on your Amazon store product listings. By offering exciting prizes and a chance to win big, you can inspire customers to engage with your brand and share their experiences. Positive reviews not only build credibility and trust with potential customers but also contribute to improved Amazon search rankings, making your products more discoverable.

In this comprehensive guide, we will walk you through the step-by-step process of setting up a successful sweepstakes campaign on Amazon. From selecting the right prizes to creating legally compliant <u>sweepstakes rules</u>, we'll cover all the bases to help you get the most out of your promotion.

Don't let your competitors overshadow you on Amazon. Unleash the power of sweepstakes and watch as your reviews multiply and your sales soar!

Understanding Why Amazon Reviews Matter for Sellers

Amazon reviews play a crucial role in the success of your business on the platform. They act as social proof, influencing potential customers' purchasing decisions. According to a study by <u>Spiegel Research Center</u>, nearly 95% of shoppers read online reviews before making a purchase. Positive reviews not only increase the likelihood of a sale but also contribute to higher search rankings for Amazon SEO, making your products more visible to potential customers.

In order to sustain your rankings, you must keep an average review rate of 5%. This means that for every 100 customers, 5 of them leave a review on your product listing.

However, getting customers to leave reviews can be a challenge. Many customers are hesitant to take the time and effort to write a review, especially if they do not have a strong incentive to do so. This is where sweepstakes come in. By offering attractive prizes and creating a sense of excitement, you can motivate customers to share their experiences and leave reviews.

How Sweepstakes can Help Boost Your Amazon Reviews

Sweepstakes provide a win-win situation for both sellers and customers. For sellers, they offer a powerful tool to generate more reviews and increase product visibility. For customers, they provide an opportunity to win exciting prizes while sharing their thoughts and experiences with the products they love.

When customers participate in a sweepstakes, they are more likely to leave a review as it becomes the main method of entry. The chance to win a prize acts as a powerful incentive, increasing the likelihood of customer engagement and participation. This not only boosts the number of reviews but also improves the overall rating of your products.

Moreover, sweepstakes can create a buzz around your brand and generate word-of-mouth marketing. Customers who participate in your sweepstakes are likely to share their excitement with their friends and family, increasing the reach and visibility of your products. This, in turn, leads to more reviews and ultimately drives more sales.

Use Amazon Product Reviews to Leverage First-Party Data

Sweepstakes are a great way to leverage <u>first-party data</u>, which is data that you collect directly from your customers. This is especially beneficial for Amazon sellers due to how hard Amazon makes it for the seller to keep their customer's data.

When customers participate in a sweepstakes, they typically need to provide their name, email address, and other contact information. This information can then be used for marketing purposes, such as sending promotional emails or targeted ads.

Here are a few ways to use sweepstakes to collect first-party data:

- Require customers to provide their contact information to enter the sweepstakes. This is the simplest way to collect first-party data. Make sure to ask for only the information that you need, and be transparent about how you will use the data.
- Offer exclusive prizes to customers who subscribe to your email list. This is a great way to incentivize customers to sign up for your email list, which gives you a direct line of communication with them.
- Run a social media contest where customers need to tag their friends in the comments to enter. This is a great way to increase engagement on your social media pages and collect contact information from potential customers.

Types of Sweepstakes to Consider for Generating Amazon Product Listing Reviews

When it comes to running a sweepstakes on Amazon, it's best to ensure you get different types of reviews to enrich your product listings. Here are a few popular options:

- 1. **Product Review Sweepstakes:** This type of sweepstakes requires customers to leave a review on your Amazon product listing to enter. This not only encourages customers to write reviews but also increases the overall number of reviews for your product.
- 2. **Photo Review Sweepstakes:** In this type of sweepstakes, customers are required to submit a photo along with their review to enter. This adds an extra layer of engagement and authenticity to the reviews, as customers can visually showcase their experience with your product. It also encourages customers to share their reviews on social media platforms, further expanding the reach of your brand.
- 3. **Video Review Sweepstakes:** Video reviews are becoming increasingly popular on Amazon. By running a video review sweepstakes, you can encourage customers to create and upload videos reviewing your products. This not only provides valuable user-generated content but also adds a personal touch to the reviews, building trust with potential customers.

Creating an effective sweepstakes campaign

Running a successful sweepstakes campaign requires careful planning and execution. Here are the key steps to consider when creating your sweepstakes campaign:

To make your sweepstakes compliant, you must establish methods of entry and have a free alternate method of entry. Here is an updated version of your text to include this point:

- Set Clear Objectives: Define your goals for the sweepstakes campaign. Do you want
 to generate a certain number of reviews, increase sales, or improve your product's
 search ranking? Having clear objectives will help you design your campaign
 accordingly.
- Establish a Budget: Determine the budget for your sweepstakes campaign, including the cost of prizes, promotion, and any additional expenses. Remember to factor in the potential return on investment (ROI) from increased sales and improved product visibility.
- 3. Select Attractive Prizes: Choose prizes that are relevant to your target audience and aligned with your brand. The prizes should be enticing enough to motivate customers to participate and leave reviews. Consider offering a mix of high-value prizes and smaller rewards to cater to different customer preferences. Read more on the <u>Most Popular Sweepstakes Prizes</u>
- 4. Establish Methods of Entry: Determine how customers can enter your sweepstakes. This could include visiting your website, following you on social media, signing up for your email list, or scanning a QR code on a product insert. In addition to any <u>purchase-based entry methods</u>, you must also offer a free alternate method of entry. This could involve mailing a postcard or submitting an online form.

- 5. **Create Legal Sweepstakes Rules:** Develop clear and concise <u>contest rules</u> that outline the entry requirements, eligibility criteria, and prize details. Make sure the rules are easy to understand and comply with Amazon's and your state's guidelines to avoid any legal issues.
- 6. **Promote Your Sweepstakes:** Spread the word about your sweepstakes through various marketing channels, including your website, social media platforms, email newsletters, and paid advertising. Craft engaging and persuasive content that highlights the benefits of participating and encourages customers to leave reviews.
- 7. **Monitor and Track Performance**: Regularly monitor the performance of your sweepstakes campaign and track key metrics such as the number of entries, reviews generated, and sales. This will help you assess the effectiveness of your campaign and make necessary adjustments to maximize results.

By following these steps, you can create a compliant sweepstakes campaign that will help you boost your Amazon reviews and drive more sales.

Promoting your sweepstakes to drive participation and reviews

Promotion is key to the success of your sweepstakes campaign. Let's dive into some effective strategies to promote your sweepstakes and drive participation:

- 1. **Leverage Social Media:** Use social media platforms such as Facebook, Instagram, X, and TikTok to create buzz around your sweepstakes. Post visually appealing content, including images and videos, to grab attention and encourage sharing. Consider partnering with influencers or running social media ads to expand your reach.
- 2. **Optimize Your Amazon Product Listings:** Make sure your product listings are optimized for conversions and reviews. Highlight the sweepstakes in your product descriptions, bullet points, and enhanced brand content. Use persuasive copy and compelling visuals to capture customers' attention and drive them to participate.
- 3. **Email Marketing:** Utilize your email list to promote your sweepstakes to existing customers. Craft personalized and attention-grabbing emails that highlight the benefits of participating and encourage customers to leave reviews. Consider offering exclusive discounts or bonuses to incentivize participation.
- 4. **Collaborate with Influencers:** Partnering with influencers in your niche can significantly boost the visibility of your sweepstakes. Identify influencers with a relevant audience and reach out to them to collaborate on promoting your sweepstakes. Their endorsement and recommendations can drive a significant number of participants and reviews.
- 5. **Leveraging product inserts:** Inserts are a great way to drive more reviews to your listings. Let's dive deeper into this option.

Product Inserts to Promote Sweepstakes

Another effective way to promote your sweepstakes is to include information about it in your product inserts. This is a great way to reach a large number of potential participants, especially those who have already purchased your product.


Here are a few tips for promoting your sweepstakes on product inserts:

- Make it clear and concise. Include a brief overview of your sweepstakes, including
 the prizes, eligibility requirements, and how to enter. You may also want to include a
 QR code that customers can scan to learn more about the sweepstakes and enter
 online.
- **Use visually appealing design.** Your product insert should be visually appealing and attention-grabbing. Use bright colors and bold fonts to make your sweepstakes information stand out. You may also want to include images of the prizes to entice customers to participate.
- Place it in a strategic location. Place your product insert in a strategic location where customers are likely to see it, such as inside the product packaging or on the exterior of the box.

Example from Zorom's Oil Absorbing Sheets:

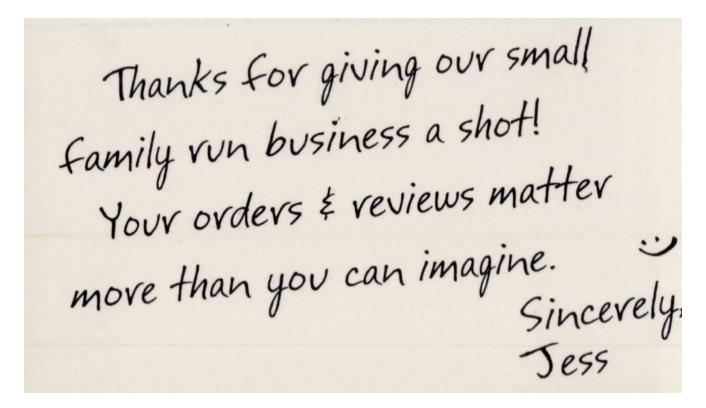
Zorom's effectively leverage product inserts to gather their customer's first party data for remarketing.

They picked an annual supply of their product as the prize and leverage an easy method of entry by adding a QR code with a 3-step instruction to enter the giveaway.





They also added a 'Thank You' card insert shown below that helps humanize the brand. That's an excellent strategy to reach the heart of their customers and get them to share their information by signing up for their sweepstakes.



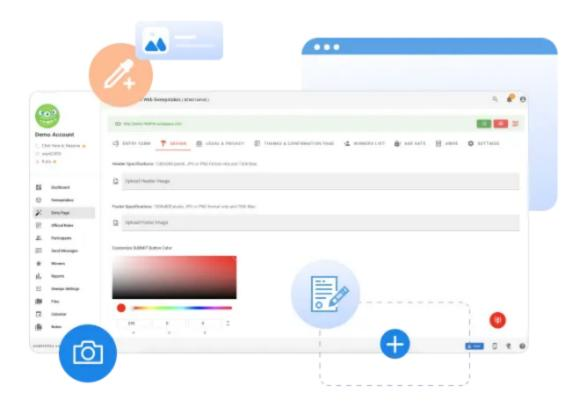
Legal considerations for running a sweepstakes on Amazon

When running a sweepstakes on Amazon, it is essential to comply with legal regulations to avoid any legal issues. Here are a few key considerations:

- 1. **Official Rules:** Create official rules that clearly state the eligibility criteria, entry requirements, and prize details. Make sure the rules are easily accessible to participants. Official rules may vary by state. Read more about <u>Sweepstakes Laws by State</u>.
- 2. **No Purchase Necessary:** Amazon requires that sweepstakes do not require a purchase to participate. Provide a free entry option to ensure compliance.
- 3. **Disclosure Requirements:** Disclose the odds of winning, the total number of prizes, and any other relevant details in your official rules.
- 4. **Intellectual Property Rights:** Ensure that your sweepstakes do not infringe upon any intellectual property rights, including trademarks, copyrights, or patents.
- 5. **Consult Legal Professionals:** If you are unsure about any legal aspects of running a sweepstakes, it is recommended to consult legal professionals experienced in sweepstakes and promotions.

Tools and resources for managing and tracking sweepstakes

Managing and tracking your sweepstakes campaign can be made easier with the help of various tools and resources. Here are a few recommended options:



- 1. **Sweepstakes Platforms:** <u>Sweeppea's platform</u> offers a self-service plan for businesses of all sizes to create and manage their own sweepstakes campaigns. It is easy to use and provides all the tools you need to run a successful sweepstakes, including the ability to create custom entry and thank you pages, design official rules, and draw and notify winners.
- 2. **Amazon Advertising:** Utilize Amazon Advertising to promote your sweepstakes and track key metrics such as impressions, clicks, and conversions. This will help you measure the effectiveness of your campaign and optimize your advertising strategy.
- 3. **Social Media Management Tools:** Tools like Hootsuite, Buffer, and Sprout Social can help you schedule and monitor your social media posts, allowing you to efficiently promote your sweepstakes and engage with participants.
- 4. **Google Analytics:** Set up Google Analytics to track the performance of your sweepstakes campaign. Monitor key metrics such as website traffic, conversion rates, and user behavior to gain valuable insights and make data-driven decisions.

Conclusion: Harness the power of sweepstakes to enhance your Amazon review strategy

Sweepstakes are a powerful tool for boosting your Amazon reviews and driving more sales. By offering exciting prizes and creating a sense of urgency and excitement, you can motivate customers to engage with your brand and leave reviews. Positive reviews not only build credibility and trust with potential customers but also contribute to improved search rankings, making your products more visible in the marketplace.

When running a sweepstakes campaign on Amazon, remember to set clear objectives, select attractive prizes, create compelling <u>contest rules</u>, and promote your sweepstakes through various marketing channels. Monitor and track the performance of your campaign to optimize your strategy and maximize results.

Ready to kickstart your sweepstakes journey? For more details on how Sweeppea can propel your campaign to success, check out our <u>Full Sweepstakes Administration</u>, or get in touch with us at support@sweeppea.com or call us at 305-505-5393.